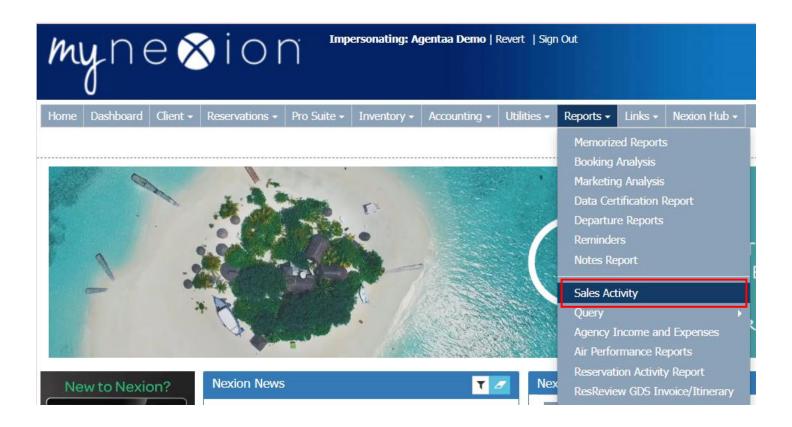
2024 Luxury Sales Summit

Qualifications to attend Nexion's 2024 Luxury Sales Summit is a minimum of \$400,000 in sales with our luxury and upper premium preferred partners during the 12-month period of January 1, 2023 through December 31, 2023.

A listing of Nexion luxury and upper premium preferred partners can be found at the end of this Quick Reference Guide.

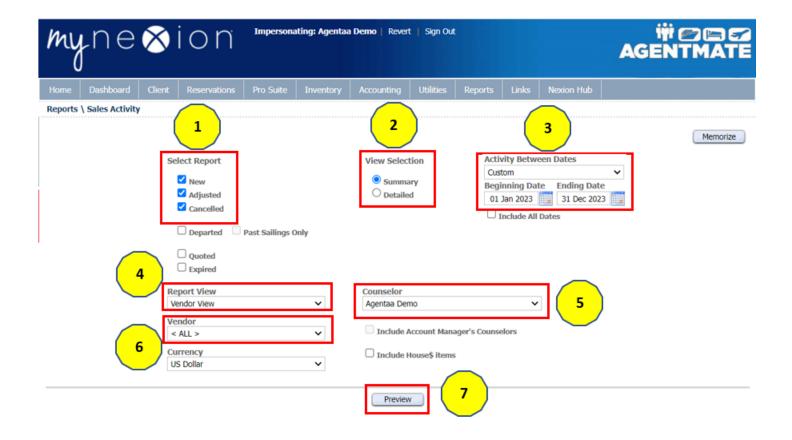
To determine if you meet the criteria to attend the Luxury Sales Summit, use the <u>Sales</u> Activity report within AgentMate to view your luxury and upper premium sales.



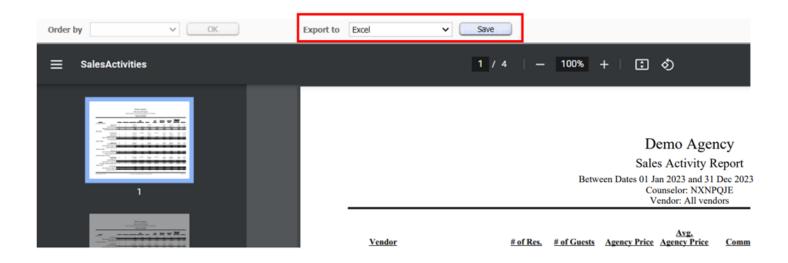
Within the Sales Activity report, edit the following fields to view your accurate sales activity for the 12-month period covering January 1 -December 31, 2023. (Use screenshot below to help guide you).

- 1 Select Report: check all fields New / Adjusted / Cancelled
- 2 View Selection: Summary
- 3 <u>Activity Between Dates</u>: Custom to show Beginning Date January 1, 2023 and Ending Date December 31, 2023. If pulling results in 2024, you can use 'Last Year' instead of custom dates to capture the same timeline.
- 4 Report View: Vendor View
- 5 Counselor: This field defaults to ALL. If you have a multi-agent agency, be sure to select your name.
- 6 <u>Vendor</u>: here you have the option to view 1 supplier at a time or you can select ALL and then locate the luxury and upper premium suppliers, from the list provided, to view your sales per supplier.

7 – Click Preview



After clicking Preview, a new page will open giving you the data you selected. You can then export that data using Excel so that you can analyze and filter the information easier. Once you hit SAVE, the Excel report will download to your desktop.



If you selected ALL under the Vendor section when choosing the vendor field, this is where you will need to go through the listing to locate the luxury and upper premium suppliers and then add up your total sales with those suppliers to determine if you meet the \$400,000 minimum requirement before applying.

			Α	gentaa De	emo					
			Sal	es Activity	Report					
		Betw	C	an 2023 and 31 counselor: NXN Vendor: All ven	0000	S Dollar				
Vendor	# of Res.	# of Guests	Agency Price	Avg. Agency Price	Comm.	Avg. Comm.	Markup / Discount	Expected Profit	Charges & Comm on Earned Rev.	Yield %
Kensington Tours										
New Bookings	1	4	\$20,478.00	\$20,478.00	\$2,867.00	\$2,867.00	\$0.00	\$2,867.00	\$0.00	14.0%
Sales Total (New, Adj, Cxl) *	1	4	\$20,478.00	\$20,478.00	\$2,867.00	\$2,867.00	\$0.00	\$2,867.00	\$0.00	14.0%
Kensington Tours Total	1	4	\$20,478.00	\$20,478.00	\$2,867.00	\$2,867.00	\$0.00	\$2,867.00	\$0.00	14.0%
Regent Seven Seas Cruises										
New Bookings	1	2	\$29,498.00	\$29,498.00	\$3,324.00	\$3,324.00	\$0.00	\$3,324.00	\$0.00	11.27%
Adjustments	1	2	\$0.00	101	\$7.90		\$0.00	\$7.90	\$0.00	0.0%
Sales Total (New, Adj, Cxl) *	1	2	\$29,498.00	\$29,498.00	\$3,331.90	\$3,324.00	\$0.00	\$3,331.90	\$0.00	11.3%
Regent Seven Seas Cruises Total	1	2	\$29,498.00	\$29,498.00	\$3,331.90	\$3,324.00	\$0.00	\$3,331.90	\$0.00	11.3%
Tauck										
New Bookings	2	4	\$50,836.00	\$25,418.00	\$6,408.76	\$3,204.38	\$0.00	\$6,408.76	\$0.00	12.61%
Adjustments	3	5	\$0.00		\$440.15		\$0.00	\$440.15	\$0.00	0.0%
Sales Total (New, Adj, Cxl) *	2	4	\$50,836.00	\$25,418.00	\$6,848.91	\$3,204.38	\$0.00	\$6,848.91	\$0.00	13.47%
Tauck Total	2	4	\$50,836.00	\$25,418.00	\$6,848.91	\$3,204.38	\$0.00	\$6,848.91	\$0.00	13.47%
Viking Cruises										
New Bookings	1	2	\$9,596.00	\$9,596.00	\$1,631.44	\$1,631.44	\$0.00	\$1,631.44	\$0.00	17.0%
Cancelled Bookings	-1	-2	(\$9,596.00)	\$9,596.00	(\$1,631.44)	\$1,631.44	\$0.00	(\$1,631.44)	\$0.00	0.0%
Sales Total (New, Adj, Cxl) *	0	0	\$0.00	\$0.00	\$0.00	\$0.00	\$0.00	\$0.00	\$0.00	17.0%
Viking Cruises Total	0	0	\$0.00	\$0.00	\$0.00	\$0.00	\$0.00	\$0.00	\$0.00	17.0%